OverDrive^{*} Simple Guide

By logging into your **HKPL registered account**, you can enjoy reading e-books on your *computer* or through the *mobile app*.

Part I Personal Computer


Online Reading

(Compatible browsers: Chrome/Safari/Firefox/Edge)

Step 1: Sign in \rightarrow **Step 2:** Borrow an e-book \rightarrow **Step 3:** Open the e-book and read





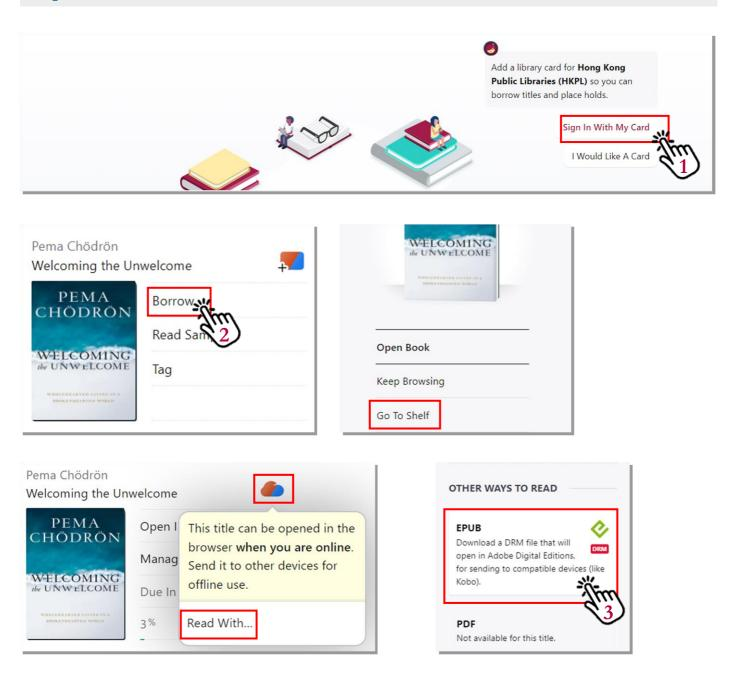




Download to Computer

Please ensure that you have already installed Adobe Digital Editions (ADE) with an OverDrive or Adobe account (Adobe ID) before proceeding with the steps below[#].

Step 1: Sign in \rightarrow **Step 2:** Borrow an e-book \rightarrow **Step 3:** Go to Shelf and Download \rightarrow **Step 4:** Read the e-book with ADE



Adobe Digital Editions: <u>https://www.adobe.com/products/digital-editions.html</u>

For details of how to open an ADE or OverDrive account, please refer to page 3 of the <u>user guide</u>.

Part II <u>Libby App</u>

Step 1: Download the Libby app and click "Yes" to sign in.

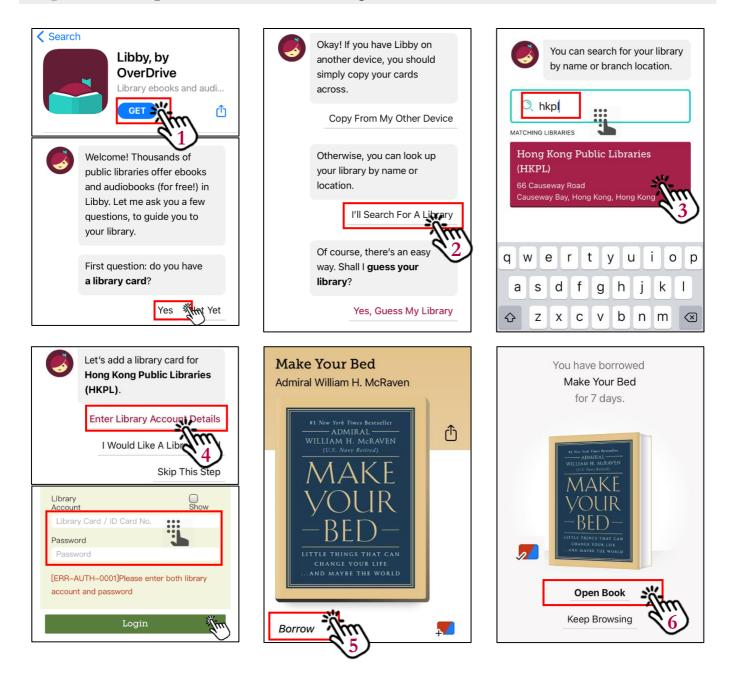
Step 2: Click "I'll Search For A Library".

Step 3: Key in "HKPL" and click on the result.

Step 4: Click "Enter Library Account Details" and sign in with your HKPL account.

Step 5: Click "Borrow" and download will start automatically.

Step 6: Click "Open Book" and start reading.





Enquiries: Tel: 2921 0222 Email: <u>hkcl_ref@lcsd.gov.hk</u> e-Book Webpage of the Hong Kong Public Libraries: <u>https://www.hkpl.gov.hk/e-</u> books





香港公共圖書館 Hong Kong Public Libraries



